

"Helping farmers optimize fertility in dairy cattle."

Reproductive Management Strategies for Dairy Cows

Start timed

▼ TAI

program

For herds with efficient and accurate estrus-detection systems

Detection of estrus followed by timed A.I.

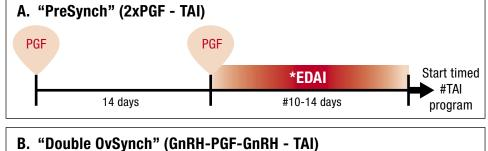


Definitions and comments:

EDAI = Estrous detection followed by A.I. *Start and stop dates for EDAI depend on voluntary waiting period (VWP) and the reproductive goals of each herd.

Presynchronization methods used before TAI

Used with TAI programs below to increase pregnancy per AI (P/AI). Can be used with or without EDAI.

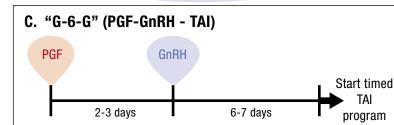


3 days

Definitions and comments:

PGF = Prostaglandin F_{2a}

GnRH = Gonadotropin-releasing hormone *Intensity of color in EDAI denotes period (2-7 days) to expect most cows in estrus; **#TAI** program starting 10-12 days after PGF results in higher fertility



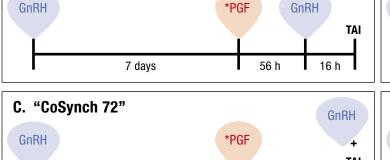
Synchronization methods for TAI

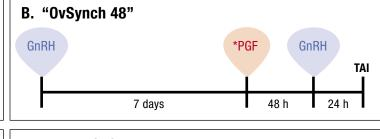
7 days

A. "0vSynch 56"

Can be used alone or with presynchronization (see above), and with or without EDAI detection. Presynchronization increases fertility. The use of the CIDR benefits fertility of cows with no CL starting TAI.

7 days







*A second PGF

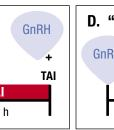
24 h after the

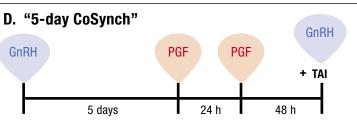
first PGF

improves

luteolysis and

fertility.





Presynchronization-Synchronization Calendars

7 days

Calendars are examples of presynchronization-synchronization combinations that are used for insemination. Any presynchronization can be used with a synchronization program. Any cow showing estrus after VWP can be inseminated.

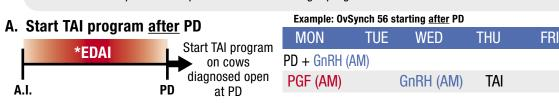


The reproductive efficiency may differ between the programs listed above. Specific research data should be considered to determine the program that is optimal for use on a particular dairy farm.

Reproductive Management Strategies for Dairy Cows

Resynchronization programs

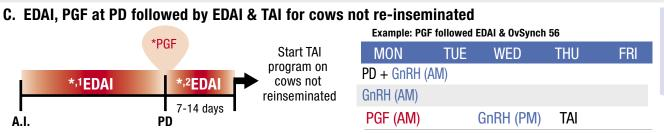
Any cow that is diagnosed open at pregnancy diagnosis (PD) can be resynchronized. Methods can be used with or without estrous detection and after the observed estrus (EDAI). Presence or absence of corpus luteum is a criterion to be considered with your veterinarian or reproductive specialist when selecting a program to be used.



*Intensity of color within EDAI indicates intensity of estrus. Open cows could be in estrus 18-25 days after Al. PGF is given to cows diagnosed open. Pregnant cows are not treated. CIDR can be used in Resynch program as described in page 1.



PGF is given to cows diagnosed open. Pregnant cows are not treated.



Intensity of color indicates intensity of estrus. ¹Open cows could be in estrus 18-25 days after A.I. ²Cows come in estrus 2-7 days.

Compliance Table: The following table shows the percentage of cows receiving all treatments as a function of compliance at an individual treatment. For example, if 95 of 100 cows receive their treatment on any given day, the herd has 95% compliance. To achieve the greatest P/AI, herds have to strive for 100% compliance.


Compliance	3 treatments program	7 treatment program					
100%	100%	100%					
95%	86%	70%					
90%	73%	48%					

Note: This reproductive management sheet was assembled by the Dairy Cattle Reproductive Council (DCRC). Programs are intended to promote sustainable food production through sound dairy practices. The DCRC recommends working with a licensed veterinarian for the proper administration of all treatments.

Reproductive Management Strategies for Dairy Heifers

Artificial insemination after detection of estrus

A. Two PGF followed by heat detection



Definitions and comments:

PGF = Prostaglandin F2a. *Intensity of color in EDAI indicates estrus intensity. Most heifers are in estrus 2-7 days after PGF. Approximately 70% of the heifers will be in estrus in the first 14 days after the first PGF. The remaining heifers should be in estrus after the second PGF. Non-responding heifers might be prepubertal. TAI can be used to provide a breeding opportunity of heifers not

B. CIDR program with PGF at removal

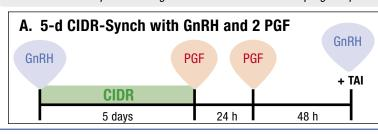


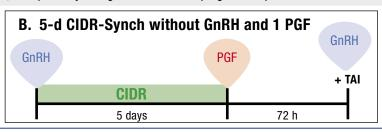
Definitions and comments:

CIDR = Controlled internal drug release. Approximately 70% of heifers should be in estrus during 7 days after the CIDR removal. Non-responding heifers may be prepubertal. CIDR-based programs may induce fertile entrees in some prepubertal heifers. *PGF can be given on day 6 instead of 7 (one day before CIDR removal) to increase synchrony of estrus in the program.

Programs for timed A.I.

GnRH = Gonadotropin-releasing hormone. For the timed Al program presented below, the option A yields greater number of pregnancies per insemination than option B.





Calendar options

	A. T	A. Two PGF followed by heat detection							B. CIDR program with PGF at removal							C. 5-d CIDR-Synch with GnRH and 2 PGF						
	SUN	MON	TUE	WED	THU	FRI	SAT	SUN	MON	TUE	WED	THU	FRI	SAT	SUN	MON	TUE	WED	THU	FRI	SAT	
I		PGF	EDAI	EDAI	EDAI	EDAI	EDAI		CIDR	CIDR	CIDR	CIDR	CIDR	CIDR				CIDR GnRH	CIDR	CIDR	CIDR	
ı	EDAI	EDAI	EDAI	EDAI	EDAI	EDAI	EDAI	CIDR	CIDR EDAI	FDΔI	AI EDAI EDAI	FDΔI	EDAI	EDAI	CIDR	OIDD		Ulinn	0 DII	DU		
I	EDAI	PGF	EDAI	EDAI	EDAI	EDAI	EDAI			LDAI		LDAI				CIDR PGF	PGF		GnRH TAI			
l	EDAI	EDAI						EDAI	EDAI													

Note: This reproductive management sheet was assembled by the Dairy Cattle Reproductive Council (DCRC). Programs are intended to promote sustainable food production through sound dairy practices. The DCRC recommends working with a licensed veterinarian for the proper administration of all treatments.